

Department of **Fire and Emergency Services**



Business Plan 2013









Agenda



Department Overview

Financial Summary

Performance Measurements

Challenges

Strategic Plan

Department Overview

Mission: Saving lives and protecting property

Vision: Deliver the highest quality of service to all

citizens

Values: Truth, Trust, Respect, and Unity

Citizen Surveys: 4.92 / out of 5

Department Overview

- 65,825 Calls Projected
- 30 Fire Stations
- 844 Authorized Positions
- 14,063 Inspections 2011
- 526 Education Programs 2011

Department Overview

- 771 Current Staffing
- 46 Vacancies
- Retirements
 - 7 to date
 - 22 eligible 2012
- 27 Resignations
 - Average years of service: 4.1

Department Overview Achievements

- Fire Academy Accreditation
- Adoption of Fire Prevention and Protection Ordinance
- State Region III EMS Director of the Year
- Partnership with GMC Strickland Heart Center
- NACo Award for F.L.A.M.E.
- CFA Alumni contributed 4,036 volunteer hours

Financial Summary



2013 Budget

Department Comparisons

Financial Summary

2013 Revenue Projections

EMS Revenue

\$ 13,770,660

Fire Fees (Re-inspections, False Alarms, Fire Reports)

\$ 80,000

Misc. Revenue (Cell Tower, etc.) \$ 35,

35,400

Total

\$ 13,886,060

Capital Outlay

Financial Summary

61,140

2013 Budget Including Decision Packages

Personal Services Base	\$68,016,064
Decision Package (St 31)	\$ 2,434,639
Total	\$70,450,703
GOE Base	\$ 9,366,157
Decision Package (St 31/10)	\$ 297,165
Decision Package (CRR)	\$ 8,382
Total	\$ 9,671,704
Contributions	\$ 6,909,681
Decision Package (CRR)	\$ 75,500
Total	\$ 6,985,181

Financial Summary

2013 Budget

2013 Base & Decision Package 2013 Indirect Cost Allocation Total \$87,168,728 (\$ 4,740,409) \$82,428,319

Financial Summary Department Comparisons

County/City	Population	Fire Stations	Sq. Miles Covered per Station	Cost per Citizen
Gwinnett	824,941	30	14.53	\$ 85.42
		31	14.09	\$ 88.83
DeKalb	699,893	28	9.53	\$ 93.43
Cobb	697,553	41	7.44	\$118.66
Clayton	261,532	19	7.47	\$118.55
Atlanta	519,000	35	3.77	\$142.73

Performance Measurements

Agency	Standard	Gwinnett Fire		
		2011	Jan-June 2012	
CPSE	Fire response from en route to on scene, 6 minutes 30 seconds	84.60%	71.16%	
CPSE	Advanced Life Support from en route to on scene, 8 minutes	71.30%	66.83%	
ISO	95% of Property within 5 miles for fire protection	4	4	
AHA	30 minutes to hospital for chest pains	32.27 min	34.87 min	
AAA	0.30 utilization rate for 911 systems	22% over utilized	30% over utilized	

Challenges



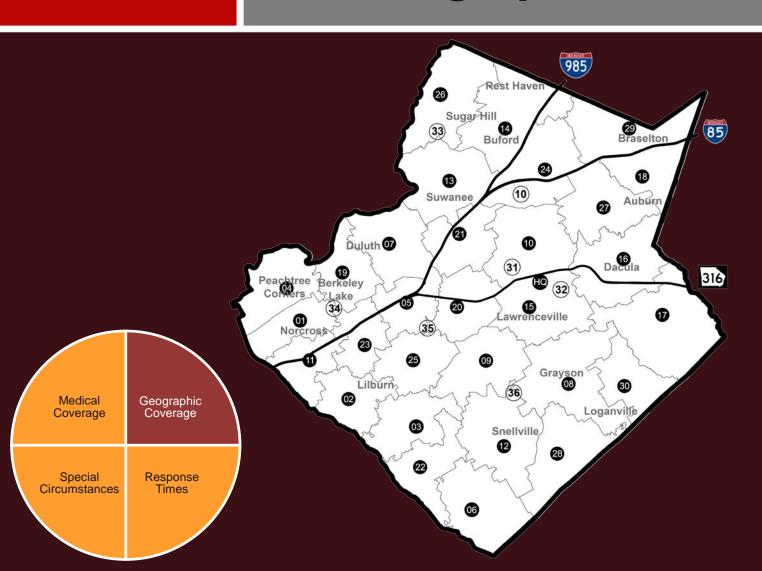
Geographic Coverage

Response Times

Special Circumstances

Medical Coverage

Challenges Geographic Coverage



Challenges Response Times

Fire

- Fire Doubles Every Minute
- Economic Impact

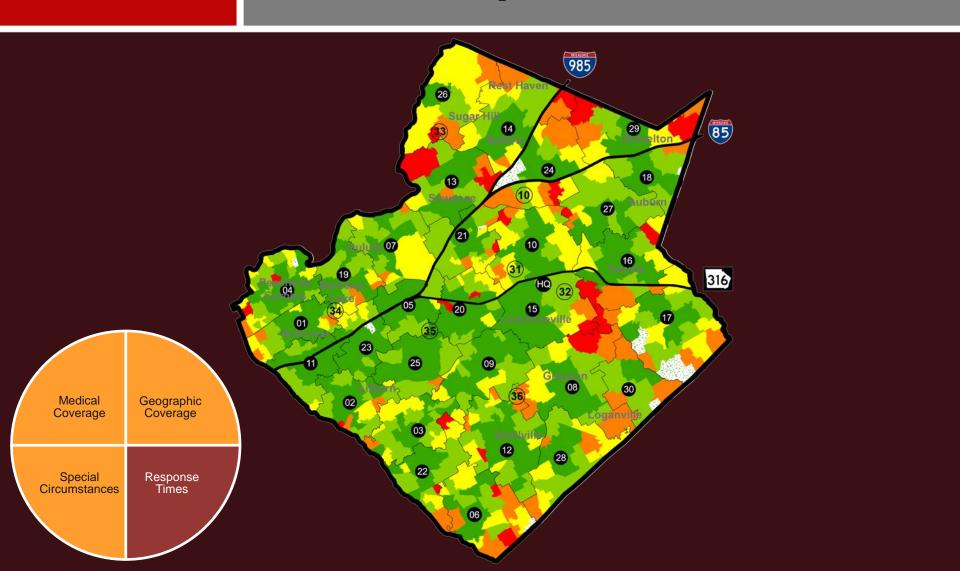
Medical

 Cardiac Arrest, Chest Pains, Stroke





Challenges Response Times



Challenges Response Times

Steps Taken to Reduce Response Times:

- Stations Added & Relocated
 - Units Added
- Headquarters Emergency Command Center
 - Fire Academy Units
 - CRR Assistance
 - Apparatus Building & Swap Out Time
 - Automatic Vehicle Locators



Challenges Special Circumstances

- Limited Resources
 - Severe Storms
 - Multiple Casualty Incidents
- Demographics
- College

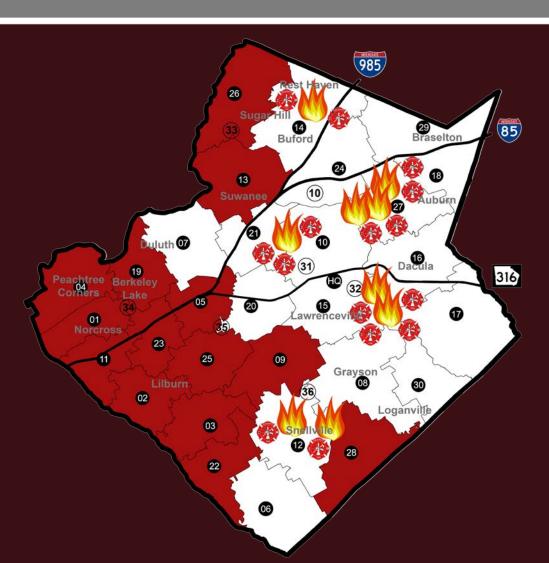


Challenges Special Circumstances

Limited Resources
Fire Incidents

August 9, 2012



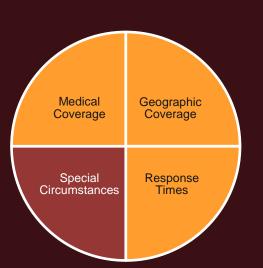


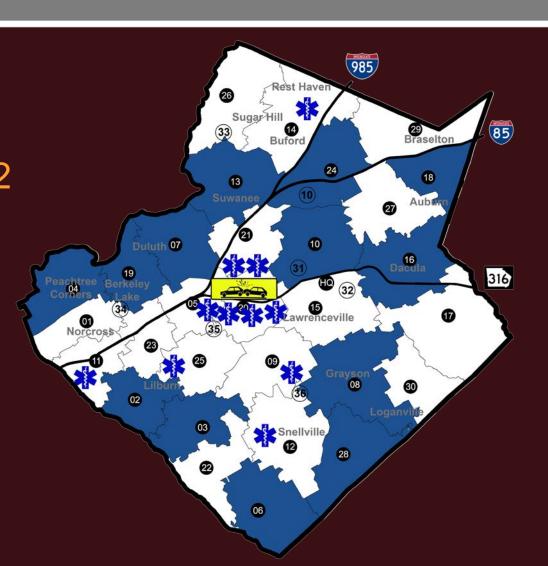
Challenges Special Circumstances

Limited Resources

Multi-Patient Vehicle

Accident July 10, 2012





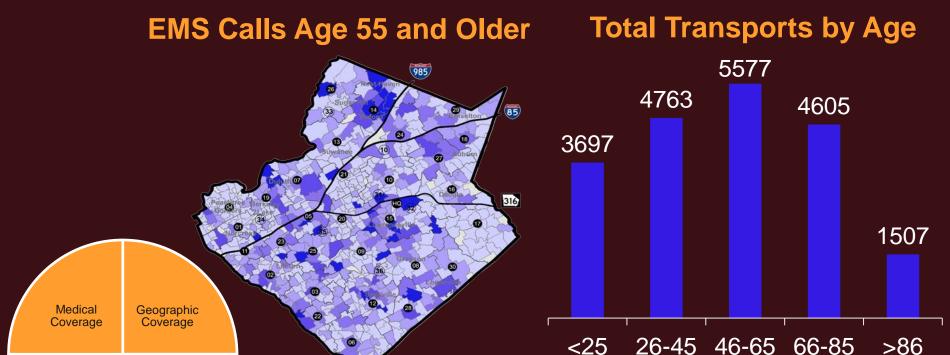
Special

Circumstances

Response Times

Challenges Special Circumstances

Demographics



Challenges Special Circumstances

GA Gwinnett College & Surrounding Area

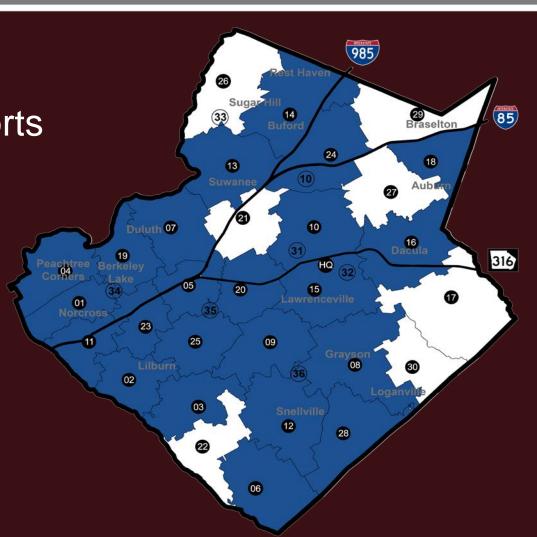
- Fall 2012 Enrollment: 9,820
- Student Campus Housing Capacity 1,029



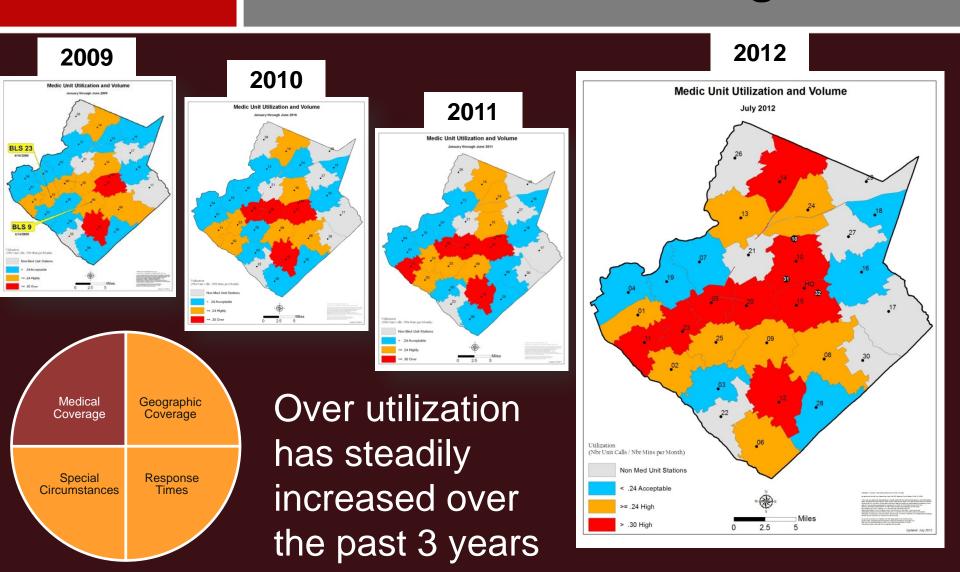
Challenges Medical Coverage

- Increased Calls
- Increased Transports
- Over Utilization
- Ripple Effect

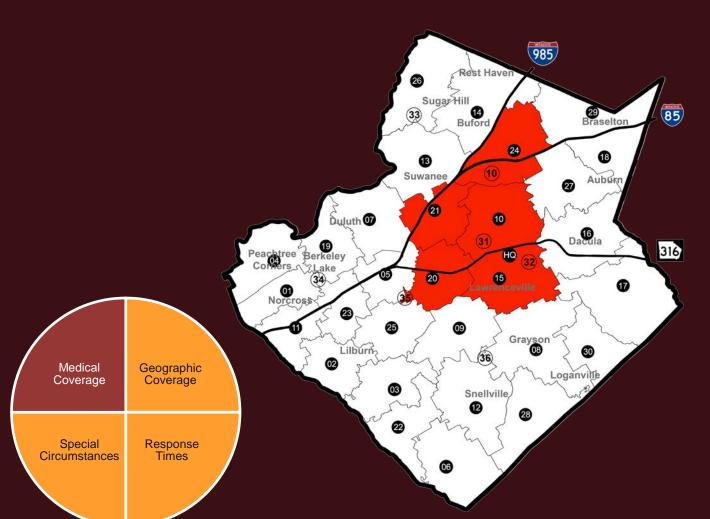




Challenges *Medical Coverage*



Challenges Ripple Effect



32% of calls in Station 24's area

33% of calls in Station 20's area

41% of calls in Station 15's area

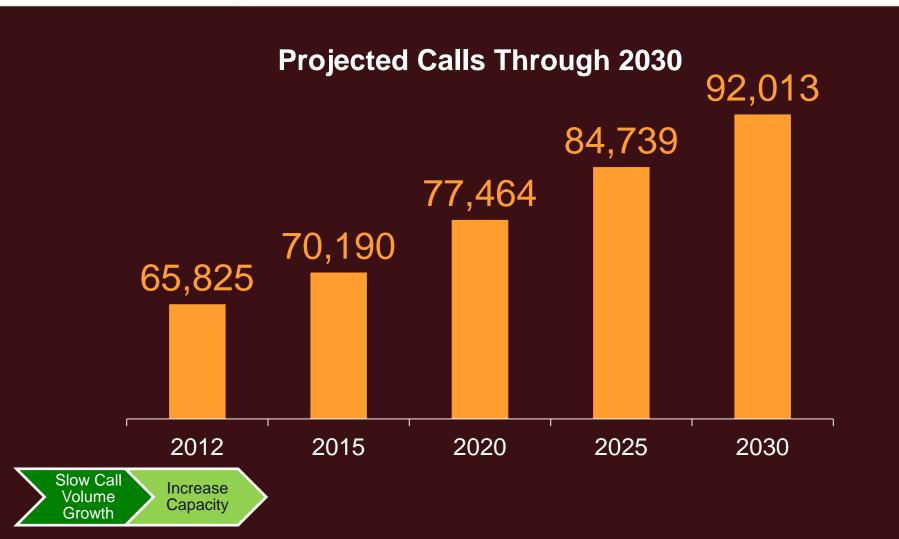
34% of calls in Station 10's area

Strategic Plan



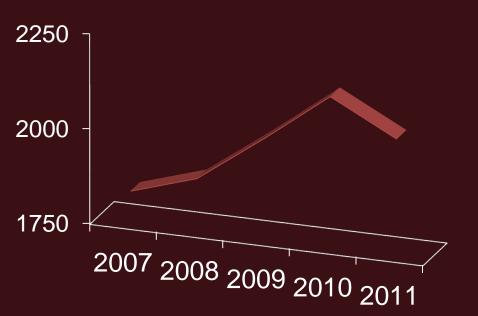
Slow Call Volume Growth
Increase Capacity

Strategic Plan Slow Call Volume Growth

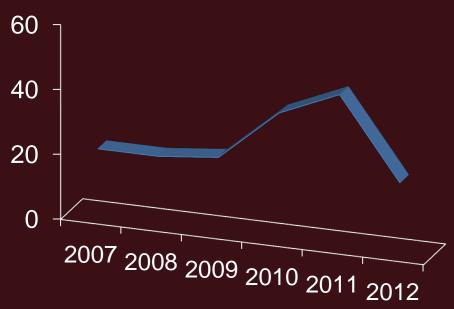


Strategic Plan Slow Call Volume Growth

Apartment Fire Calls



Drowning/Dive/River Rescue Calls





Strategic Plan Slow Call Volume Growth

2013 CRR Decision Package

Operating Transfers Out – Capital Project

```
2 Vehicles (Fire Inspectors) $ 47,000
```

GOE \$ 8,382



Strategic Plan Increase Capacity

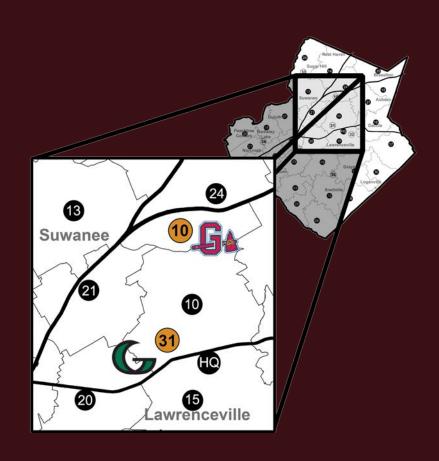
2013 Decision Package

Station 31

- Hwy 316/Collins Hill/College
- Engine, Truck, Medic Unit
- Additional Resources

Relocate Current Station 10

- Hwy 20 and I-85
- Engine, Medic Unit
- Existing Resources



Strategic Plan Increase Capacity

2013 Decision Package

Station 31 & 10

Personal Services

GOE

Total

\$2,434,639

\$ 297,165

\$2,731,804



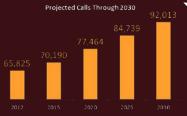
Challenges



Solutions






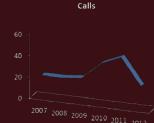


Slow Call Volume Growth

Increase Capacity



Apartment Fire Calls



Drowning/Dive/River Rescue

